

Sensing technology for ventilation and air-conditioning



At home all over the world

WIKA – your partner for ventilation and air-conditioning


WIKA offers you a wide range of measurement solutions for the instrumentation of your ventilation and air-conditioning systems. It includes mechanical and electronic instruments for monitoring pressure, air flow, temperature, humidity and air quality. All products meet the highest demands due to their distinctive measurement and processing quality. Comprehensive support over the entire product life cycle completes the offering.

The WIKA Group has 43 subsidiaries and more than 11,200 employees worldwide. State-of-the-art production facilities and experienced service teams offer the highest quality and reliability.

All instrument manufacturing processes are combined under one roof, from development, toolmaking and material testing to production and calibration. Extensive testing in our own laboratories ensures product quality. This enables short and highly flexible development and production cycles, both for series products and for customer-specific solutions.









On the road to climate neutrality

Precise measurement data increases building performance

Around 40 percent of the global final-energy requirement is used in buildings. Many air-conditioning and ventilation systems in public and commercial buildings are not optimally adjusted, contain outdated components or are oversized and are responsible for up to 50 % of energy costs.

In order to save energy, buildings today are almost hermetically sealed. The air quality can quickly reach values that impair the well-being and performance of people and can even lead to health problems in the long term. Precise measurement data creates the basis for both energy and cost-efficient control of the ventilation and air-conditioning systems and, in this way, ensures a healthy indoor climate and satisfied building users.

The smart sensing portfolio from WIKA ensures continuous and precise recording of pressure, temperature, humidity and air quality. Analogue and digital signal transmissions as well as LoRaWAN® radio solutions enable problem-free integration into any automation and control system as well as into cloud environments. In this way, you can also make existing systems fit for the future with retrofit solutions.




"We want to provide our customers with the highest level of quality, which is why we have been working in partnership with WIKA for many years. They offer us comprehensive technological competence and are a reliable, experienced and innovative partner. The long-term security of supply, the ability to identify customer-specific solutions and also the excellent service are important for us."

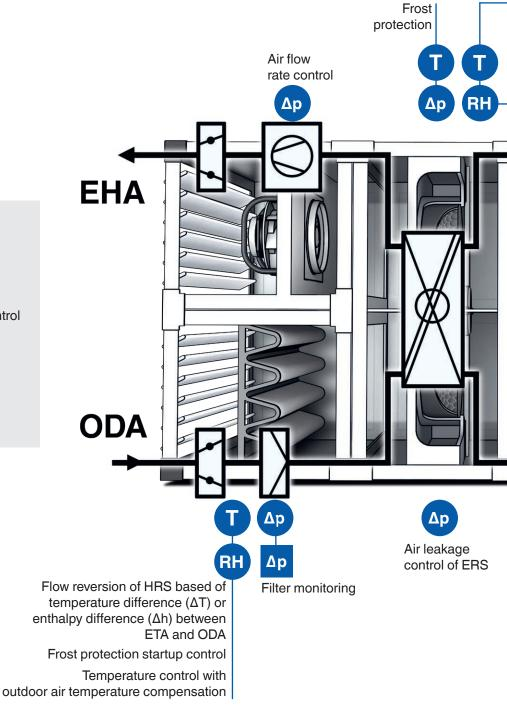


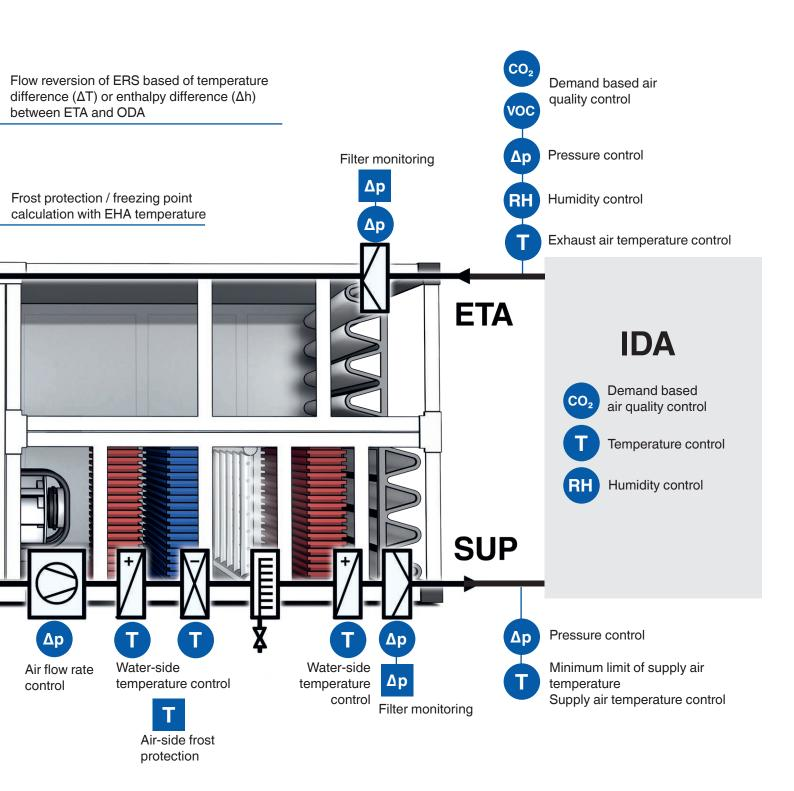
Tobias Meyer CEO, Owner VR/GL, Seven-Air Gebr. Meyer AG, Switzerland

Smart sensor portfolio

Energy- and cost-efficient automation and control of air-handling units







Future-proof solution

Modular, wireless, highly precise

Convenient commissioning

The differential pressure sensors A2G-500, A2G-520 and A2G-540 can be parameterised via NFC using the WIKA app. Intuitive menu navigation simplifies and shortens commissioning significantly. The parameters of one instrument can also be transferred directly to another instrument.









Measured values and instrument data can be displayed and read out via NFC and the WIKA app. This enables rapid and complete documentation of all processes.

Integration as required

The sensors transmit their measured values via an analogue and digital signal (MODBUS®), as well as via radio (LoRaWAN®). They can therefore be integrated directly into all automation and control systems as well as into cloud solutions.

Low cabling effort

A decentralised data node for external signal conversion into MODBUS® with up to 4 input signals reduces the cabling effort and thus also installation costs.

Wireless for retrofit projects

As battery-operated LPWAN instruments, the sensors offer a high level of flexibility. Since they do not require any wiring, they are also an ideal solution for retrofit projects.

Time-saving mounting

The removable mounting plate/drilling template ensures simple, timesaving mounting on the air-handling system or directly on a DIN rail in the control cabinet.





Suitable for outdoor use

Perfect balance between compact design and easy installation. There is plenty of space in the housing, which facilitates cabling. Toolless opening thanks to snap-on cover.

Individual design

The graphics of the cover sheet insert can be customised. The instruments can thus be optimally integrated into any system design.



Optimally readable display

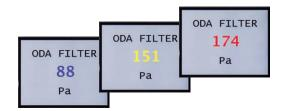
The local display shows up to 4 measured values and 2 relay states. The information can be clearly read from any viewing direction thanks to

the 2"TFT colour display with traffic light function and alphanumeric labelling of the measurement parameters.

SUPFILTER 225 Pa	SUP FAN 6285 m'/h
SUP Temp 19.1 °C	R1:closed R2:open

Immediate error detection

The traffic light function of the display enables unambiguous recognition of critical system statuses at a glance.





Cost-saving function expansion

In a version with 1 or 2 additional relay outputs, the A2G-500 can also be used as a differential pressure switch or 2-point controller – a cost-saving functional expansion.

Integrated air flow calculation

The sensor models A2G-520 and A2G-540 have an integrated air flow calculation based on all common formulae.

Inexpensive differential pressure and air flow controller

The integrated PID controller of the A2G-540 enables cost-effective control of ventilation systems, frequency converters or damper drives with little effort.

Highest measurement accuracy

With long-term stability and temperature-compensation, as well as a 2-point adjustment of the output signal, the piezoresistive measuring element ensures the highest measurement accuracy. An optional automatic zero point setting makes the sensors maintenancefree.

Reduced stockholding costs

The fact that the measuring ranges of the sensors are freely adjustable reduces the variety of items and thus ensures low stockholding costs.

High performance in every environment

Modular structure, individual design, time-saving mounting

Individual design

The dials, scales and segments of the differential pressure gauges from the A2G product family can be customised graphically. The instruments can thus be optimally integrated into any system design.



Flexible process connection

The pressure gauges are available with the usual connections: with a straight or angled threaded pressure connection made of plastic or brass and with a mounting thread for a pipe connection.

Small insertion depth

The model A2G-05 has a small insertion depth. It is therefore ideal for recessed installation in doors, housing panels and walls.



Time-saving, tool-free mounting

The instruments with a threaded bezel can be fitted to wall thicknesses of 2 ... 50 mm without tools, thus saving time.

Minimal space requirement

With a diameter of just 63 mm, the A2G-mini fits into tight installation situations. Its display is easy to read, despite its small size.







Easy alignment and adjustment

All differential pressure gauges (except model A2G-mini) can be aligned +/-15 degrees during mounting and the zero point can be adjusted with a screwdriver.

Functional limit setting

A limit value can be easily set with the red mark pointer.

Electrical output signal

The A2G-15 instrument version features an electrical output signal. 0 ... 10 V or 4 ... 20 mA (2-wire) are available.

Precise measuring results

The optimal coordination of measuring system and diaphragm guarantees a precise measurement.

Flexible mounting variants

The models A2G-10, A2G-15 and A2G-mini are also available in an add-on version.

Silicone-free version

Depending on the instrument model, silicone-free versions are available e.g. for use in the spray painting industry.



Pressure











	Differential pressure gauge Eco	Differential pressure gauge	Differential pressure gauge with electri- cal output signal	Differential pres- sure gauge, nominal size 63	Differential pressure gauge with pres- sure switch
Model	A2G-05	A2G-10	A2G-15	A2G-mini	A2G-90
Application	 Differential pressure monitoring for filters Overpressure monitor- ing for clean rooms and also under- and overpressure monitor- ing for laboratories and operating rooms 	 Differential pressure monitoring for filters Overpressure monitor- ing for clean rooms and also under- and overpressure monitor- ing for laboratories and operating rooms 	Analogue display and monitoring of differential pressures with electrical measured value trans- mission, combined in a single instrument	 Analogue display and monitoring of differential pressures with minimal space requirements For compact ventila- tion units and applica- tions in the painting industry 	 Analogue display and monitoring of differen- tial pressures Switching output can be used directly for plant control
Mounting	 Simple and fast mounting Integrated sealing element for direct installation in a ventilation duct Very small insertion depth (42 mm), therefore ideally suited for recessed installation in doors, case panels and walls 	 Tool-free installation when using the built-in version Integrated sealing element for direct installation in a ventilation duct or instrument panel Built-in or add-on version 	 Built-in or add-on version Simple and fast mounting Tool-free installation when using the built-in version Integrated sealing element for direct installation in a ventilation duct 	 Built-in or add-on version Simple and fast mounting 	Quick and easy mounting, as both instruments (differential pressure switch and differential pressure gauge) are preassembled in the add-on case and already connected internally to the process connection
Process connection	Fixed back mount process connection in angular form for hoses of Ø 4 6 mm	G 1/4" female thread for threaded pressure connections, straight or in angled form for Ø 4 6 mm hoses	G 1/4" female thread for threaded pressure connections, straight or in angled form for Ø 4 6 mm hoses	Fixed, straight process connection for Ø 4 6 mm hoses	G 1/4" female thread for brass threaded pressure connections, straight for Ø 4 7 mm hoses
Electrical output signal / Switch contacts			■ DC 0 10 V (3-wire) ■ 4 20 mA (2-wire)		 Alternating current: AC 250 V, 3 A Direct current: DC 30 V, 3 A Single pole double throw (SPDT)
Special features	 Maximum operating pressure 20 kPa Also available as a silicone-free version Separated construction of measuring chamber and display area Individual design of dial and scale 	 Maximum operating pressure 20 kPa Also available as a silicone-free version Separated construction of measuring chamber and display area Individual design of dial and scale 	 Electrical output signal 4 20 mA (2-wire) or 0 10 V (3-wire) Maximum operating pressure 20 kPa Separated construction of measuring chamber and display area Individual design of dial and scale 	 Optimal readability with minimal space requirements All-metal design (built-in version) Silicone-free Individual design of dial and scale 	 Compact indicator and pressure switch fitted within a plastic case Single-pin microswitch (change-over contact) Switch point adjustable when installed UV stabilised Individual design of dial and scale
Measuring range	■ 0 50 Pa to 0 6,000 Pa ■ -25 +25 Pa to -1,500 +1,500 Pa ■ further ± ranges on request	■ 0 50 Pa to 0 6,000 Pa ■ -25 +25 Pa to -1,500 +1,500 Pa ■ further ± ranges on request	■ 0 50 Pa to 0 6,000 Pa ■ -25 +25 Pa to -1,500 +1,500 Pa ■ further ± ranges on request	■ 0 250 Pa ■ 0 500 Pa ■ 0 750 Pa ■ 0 1,000 Pa	0 250 Pa to 0 6,000 Pa
Ingress protection	IP54 (optional IP65)	IP54 (optional IP65)	IP54 (optional IP65)	IP68	IP65









Inclined tube manometer	Differential pressure switch	Dual differential pressure sensor	Measuring probe
A2G-30	A2G-40	A2G-52	A2G-FM
Analogue display and monitoring of low differential pressures	For monitoring the differential pressure of air and other non-inflammable and non-aggressive gases	For measurement, monitoring and transmission of 2 differential pressures via Modbus. The function as a data node allows the integration of 2 additional, external measured values	 Measurement of air flows, air velocity and differential pressures in circular ventilation pipes and rectangular ventilation ducts Measurement of the total pressure and the static pressure of the air flow in accordance with the pitot tube principle
Wall mounting, easy installation	Wall mounting, easy installation	Wall mounting, easy installation	 2 x screw holes with Ø 5.0 mm Sizes ≥ 350 mm have a Ø 6.0 mm bolt, washer and nut attached to the other end of the measuring probe to stabilise the measuring probe
Connecting nozzle for hoses with inner diameter 4 mm	Connecting nozzle, side mount, for hoses with inner diameter 4 or 6 mm	Connecting nozzle, lower mount, for hoses with inner 4 mm diameter	 4.8 mm brass with barbs for pipes with inner diameter 4 mm Ideal in combination with A2G-520 (differential pressure air flow sensor) or A2G-540 (differential pressure and air flow controller)
	Switching power: AC 250 V, 3 A DC 30 V, 3 A Single pole double throw	Modbus® RTU	
 Easy-to-read analogue display Reservoir for absorbing the volume expansion of the measuring liquid in case of a strong heating of the measuring liquid (e.g. when exposed to strong radiation from sunlight). Easy zero point correction 	 Very reliable Simple setting of the switch point Robust case and functional design 	 Two differential pressure sensors in one instrument Two inputs for temperature sensors or analogue 0 10 V signal Two-line LC display for the direct reading of both pressure values 	 Multipoint averaging on the basis of the "Log-Tchebycheff" method to ensure an increased accuracy Bevelled sensor points guarantee uniform measured values Available for circular ventilation pipes (version R) and for rectangular ventilation ducts (version L) Measurement even at very low air velocities of down to 1.0 m/s
0 600 Pa	20 200 Pa to 500 4,500 Pa	■ -250 +2,500 Pa ■ -250 +7,500 Pa	 ■ For circular ventilation pipes up to Ø 1,500 mm ■ For rectangular ventilation ducts up to 1,500 mm duct depth
IP54	IP54	IP54	-

Pressure







	Differential pressure sensor	Differential pressure air flow sensor	Differential pressure and air flow controller
Model	A2G-500	A2G-520	A2G-540
Application	 Measurement of differential pressure, gauge pressure and vacuum Monitoring of filters and ventilators Pressure monitoring in ventilation ducts, laboratories, production areas and clean rooms 	 Measurement and monitoring of ventilator air flow Measurement and monitoring of air flow in ventilation pipes and ventilation ducts in conjunction with the A2G-FM measuring probe 	 Infinitely variable control of EC ventilators Control of frequency converters Control of supply air and extract air systems with constant or variable air flows
Mounting	Screw the removable mounting plate directly to the air-handling system or mount it on a DIN rail in the control cabinet	Screw the removable mounting plate directly to the air-handling system or mount it on a DIN rail in the control cabinet	Screw the removable mounting plate directly to the air-handling system or mount it on a DIN rail in the control cabinet
Process connection	Connecting nozzle, lower mount, for hoses with 4 6 mm inner diameter	Connecting nozzle, lower mount, for hoses with 4 6 mm inner diameter	Connecting nozzle, lower mount, for hoses with 4 6 mm inner diameter
Electrical input signal	 2 x voltage input (DC 0 10 V, 0 5 V or 2 10 V) 2 x resistance input (Pt1000, Ni1000, Ni1000-LG, NTC10k) 	 2 x voltage input (DC 010 V, 0 5 V or 2 10 V) 2 x resistance input (Pt1000, Ni1000, Ni1000-LG, NTC10k) 	 2 x voltage input (DC 0 10 V, 0 5 V or 2 10 V) 2 x resistance input (Pt1000, Ni1000, Ni1000-LG, NTC10k)
Electrical output signal	■ 4 20 mA ■ 0 5 V, 0 10 V, 2 10 V ■ Modbus® RTU ■ LoRaWAN® ■ 1 - 2 relay outputs (max. 5 A / DC 24 V)	■ 4 20 mA ■ 0 5 V, 0 10 V, 2 10 V ■ Modbus® RTU ■ LoRaWAN® ■ 1 - 2 relay outputs (max. 5 A / DC 24 V)	■ 4 20 mA ■ 0 5 V, 0 10 V, 2 10 V ■ Modbus® RTU ■ LoRaWAN® ■ 1 - 2 relay outputs (max. 5 A / DC 24 V)
Special features	 IloT-ready and future-proof thanks to analogue and digital signal transmission, as well as via radio Time-saving instrument configuration and display of current measured values on the smartphone via WIKA app No cabling effort for retrofit project thanks to battery operation and LoRaWAN® Decentralised data node – up to four input signals – reduces cabling effort and installation costs Traffic light function enables critical system states to be identified at a glance 2"TFT colour display Automatic zero point setting 	 IloT-ready and future-proof thanks to analogue and digital signal transmission, as well as via radio Time-saving instrument configuration and display of current measured values on the smartphone via WIKA app Decentralised data node – up to four input signals – reduces cabling effort and installation costs Traffic light function enables critical system states to be identified at a glance 2" TFT colour display Automatic zero point setting Integrated air flow calculation based on all common formulae 	 IloT-ready and future-proof thanks to analogue and digital signal transmission, as well as via radio Time-saving instrument configuration and display of current measured values on the smartphone via WIKA app Decentralised data node – up to four input signals – reduces cabling effort and installation costs Traffic light function enables critical system states to be identified at a glance 2" TFT colour display Automatic zero point setting Integrated air flow calculation based on all common formulae PID control functionality
Measuring range	■ 0 25 Pa / 0 12,000 Pa ■ -25 +25 Pa / -1,000 +1,000 Pa	■ 0 25 Pa / 0 7,000 Pa ■ -25 +25 Pa / -1,000 +1,000 Pa	■ 0 25 Pa / 0 7,000 Pa ■ -25 +25 Pa / -1,000 +1,000 Pa
Ingress protection	IP65	IP65	IP65

Humidity and air quality









	Ventilation duct sensor for relative humidity and temperature	Ventilation duct sensor for air quality, VOC	Ventilation duct sensor for CO ₂ and temperature	Control panels with inte- grated room sensor
Model	A2G-70	A2G-80	A2G-85	A2G-200
Application	For the measurement of relative humidity and temperature in ventilation ducts	For the measurement of volatile organic compounds (VOC) in ventilation ducts to determine room air quality	For the measurement of the ${\rm CO_2}$ content and the temperature in the air duct	For the measurement and display of the temperature, carbon dioxide (CO ₂) and relative humidity in the room
Mounting	 Simple mounting via adjustable mounting flange Screwless cover for quick wiring 	Simple mounting via adjustable mounting flange	 Simple mounting via adjustable mounting flange Screwless cover for quick wiring 	Wall mounting
Electrical output signal / Switch contacts	■ DC 0/2 5/10 V ■ 4 20 mA ■ Modbus®	DC 0 10 V The greater the output signal of the sensor (0 10 V), the worse the air quality	■ DC 0/2 5/10 V ■ 4 20 mA ■ Modbus®	 DC 0/2 5/10 V 4 20 mA Modbus® Potential-free SPDT AC 250 V, 6 A / DC 30 V, 6 A with adjustable switch point and hysteresis
Measuring element	 NTC10k temperature sensor Capacitive thermosetting polymer sensor element for humidity 	■ Heated metal oxide semiconductor sensor	■ NTC10k temperature sensor ■ Non-dispersive infrared (NDIR) CO₂ sensor	 NTC10k temperature sensor Capacitive thermosetting polymer sensor element for humidity Non-dispersive infrared (NDIR) CO₂ sensor
Special features	 Two-line LC display Combined instrument for temperature and humidity (re- duced instrument, installation and commissioning costs) 	■ Mixed-gas probes detect gases and vapours which can be oxidised (burned): Body odours, tobacco smoke, extracts from materials (furni- ture, carpets, paint coatings, adhesives, etc.)	■ Two-line LC display ■ Combined instrument for temperature and CO₂ (reduced instrument, instal- lation and commissioning costs)	 Touchscreen display On-site configurable relay for each of the three parameters
Measuring range	■ Rel. humidity: 0 95 %, non-condensing ■ Temperature: 0 50 °C		■ CO ₂ : 400 2,000 ppm ■ Temperature: 0 50 °C	■ CO ₂ : 400 2,000 ppm ■ Temperature: 0 50 °C ■ Relative humidity: 0 90 %
Ingress protection	IP54	IP20	IP54	IP20

Temperature









	Air velocity meter	Duct temperature sensor	Frost protection thermostat	Bimetal thermometer
Model	A2G-20	A2G-60	A2G-65	A2G-61
Application	For the measurement of air velocity and temperature in ventilation ducts	For temperature measurement in ventilation ducts and in liquid media, e.g. in pipeline systems	For air-side temperature monitoring and to prevent frost damage to water heating coils	For temperature measurement in ventilation ducts
Mounting	Mounting flange for mounting on circular ventilation pipes or rectangular ventilation ducts	■ For direct mounting on circular ventilation pipes or rectangular ventilation ducts with mounting clip ■ With additional thermowell for liquid media	Wall mounting Mounting clamps for capillaries included in delivery	 NBR sealing for leak-free mounting Mounting template
Electrical output signal / Switch contacts	 Air velocity 0 10 V or 4 20 mA Temperature 0 10 V or 4 20 mA Potential-free, change-over contact, max. AC 250 V, 6 A, DC 30 V, 6 A, adjustable switching threshold and hysteresis 	Available in 2-, 3- or 4-wire connection ■ Output signal 0 5 V / 0 10 V or 4 20 mA	Change-over contact, max. AC 250 V, max 10 A	
Measuring element	■ Temperature: NTC10k ■ Air velocity: Pt1000	Pt1000 or Ni1000	Copper capillary tube, filling with R 507	Bimetal coil
Special features	 Electrical output signal 0 10 V or 4 20 mA directly adjustable at the instrument via jumpers Output signal for velocity and air temperature in one instrument With switching output (optional) Maintenance-free 	 Compact and robust design Insertion length: 50 450 mm Thermowell available in brass or stainless steel 	 Automatic reset (optional: manual reset) Small switch differential Capillary tube length 1.8, 3, 6 or 12 m 	 ■ Insertion length 100, 160, 200, 300 mm ■ Nominal size 100
Measuring range	Air velocity: 0 2 m/s, 0 10 m/s and 0 20 m/s (adjustable at the instrument via jumpers) Temperature: 0 50 °C	-50 + 160 °C	Setting range for set point -10 +12 °C (factory setting 5 °C)	Scale range -20 +60 °C
Ingress protection	IP54	IP65	IP65	



Duct temperature probe	Outdoor thermometer	Insertion thermometer	Insertion thermometer with connection lead
TF40	TF41	TF43	TF45
For monitoring the temperature in ventilation systems	Measurement of the external temperature (ambient)	Temperature measurement of gaseous and liquid media	Temperature measurement of gaseous or liquid media
■ For direct mounting to circular ventilation pipes or square ventilation ducts with mounting flange ■ With additional thermowell for liquid media	 Mounting with screws on the outside of buildings Optional: Clip-on sun protector 	For mechanical stabilisation and fixing, the thermometer can be delivered with an additional probe sleeve made of stainless steel (probe sleeve Ø 6 mm, length: 50 or 100 mm)	 Direct installation possible for gaseous media With additional thermowell for liquid media
2-wire connection	2-wire connection	2-wire connection	2- or 4-wire connection
NTC, Pt100, Pt1000	NTC, Pt100, Pt1000	NTC, Pt100, Pt1000	NTC, Pt100, Pt1000
 Smallest case design Simple, fast mounting Nominal lengths: 100, 150, 200, 250 mm Material: Stainless steel 1.4571 Diameter: 6 mm 	■ Smallest case design ■ UV-resistant	Fitting with customer-specific plug connectors possible	 Connection lead from PVC, silicone, PTFE Probe sleeve from stainless steel
■ -30 +130 °C (NTC) ■ -50 +200 °C (Pt100 and Pt1000)	■ -30 +100 °C (NTC) ■ -40 +100 °C (Pt100, Pt1000)	-50 +105 °C	-50 +260 °C
IP65	IP65	IP68	IP65 IP67

WIKA worldwide

Europe

Austria WIKA Messgerätevertrieb Ursula Wiegand GmbH & Co. KG Tel. +43 1 8691631 info@wika.at / www.wika.at

Benelux WIKA Benelux Tel. +31 475 535500 info@wika.nl / www.wika.nl

WIKA Bulgaria EOOD Tel. +359 2 82138-10 info@wika.bg / www.wika.bg

WIKA Croatia d.o.o.
Tel. +385 1 6531-034
info@wika.hr / www.wika.hr

Denmark WIKA Danmark A/S Tel. +45 4581 9600

Finland WIKA Finland Oy Tel. +358 9 682492-0 info@wika.fi / www.wika.fi

France WIKA Instruments s.a.r.l. Tel. +33 1 71 68 10 00 info@wika.fr / www.wika.fr

Germany info@wika.com.tr
WIKA Alexander Wiegand SE & Co. KG www.wika.com.tr
Tel. +49 9372 132-0
info@wika.de / www.wika.de
Ukraine
TOW.WIKA Paylod

WIKA Instruments Ireland Limited Tel. +35 386 1449 360 info@wika.ie / www.wika.co.uk

Italy WIKA Italia S.r.I. & C. S.a.s. Tel. +39 02 93861-1 info@wika.it / www.wika.it

Poland WIKA Polska spółka z ogranizoną odpowiedzialnością sp. k Tel. +48 54 230110-0 info@wikapolska.pl www.wikanolska.nl

WIKA Instruments Romania S.R.L. Tel. +40 21 4048327 info@wika.ro / www.wika.ro

AO "WIKA MERA" Tel. +7 495-648018-0 info@wika.ru / www.wika.ru

Serbia WIKA Merna Tehnika d.o.o. Tel. +381 11 2763722 info@wika.rs / www.wika.rs

Instrumentos WIKA S.A.U. Tel. +34 933 9386-30 info@wika.es / www.wika.es

Switzerland

WIKA Schweiz AG Tel. +41 41 91972-72 info@wika.ch / www.wika.ch

WIKA Instruments Endüstriyel Ölçüm Cihazları Tic. Ltd. Şti. Tel. +90 216 41590-66 info@wika.com.tr

Ukraine TOV WIKA Prylad Tel. +38 044 496 83 80 info@wika.ua / www.wika.ua

United Kingdom

WIKA Instruments Ltd Tel. +44 1737 644-008 info@wika.co.uk / www.wika.co.uk

North America

WIKA Instruments Ltd. Tel. +1 780 4637035 info@wika.ca / www.wika.ca

WIKA Instrument, LP Tel. +1 770 5138200 info@wika.com / www.wika.us

Gayesco-WIKA USA, LP Tel. +1 713 4750022 info@wikahouston.com

Mensor Corporation Tel. +1 512 3964200

Latin America

Argentina WIKA Argentina S.A. Tel. +54 11 5442 0000 ventas@wika.com.ar www.wika.com.ar

Brazil
WIKA do Brasil Ind. e Com. Ltda.
Tel. +55 15 3459-9700
vendas@wika.com.br
www.wika.com.br

WIKA Chile S.p.A. Tel. +56 9 4279 0308 info@wika.cl / www.wika.cl

Colombia
Instrumentos WIKA Colombia S.A.S.
Tel. +57 601 7021347 info@wika.co/www.wika.co

Instrumentos WIKA Mexico S.A. de C.V. Tel. +52 55 50205300 ventas@wika.com / www.wika.mx

Asia

WIKA Instrumentation Suzhou Co., Ltd. Tel. +86 512 6878 8000 info@wika.cn / www.wika.com.cn

India
WIKA Instruments India Pvt. Ltd.
Tel. +1800-123-101010
info@wika.co.in / www.wika.co.in

Japan WIKA Japan K. K. Tel. +81 3 5439-6673 info@wika.co.jp / www.wika.co.jp

Kazakhstan TOO WIKA Kazakhstan Tel. +7 727 225 9444 info@wika.kz / www.wika.kz

Korea WIKA Korea Ltd. Tel. +82 2 869-0505 info@wika.co.kr / www.wika.co.kr

Malaysia
WiKA Instrumentation (M) Sdn. Bhd.
Tel. +60 3 5590 6666 info@wika.my / www.wika.my

Philippines WIKA Instruments Philippines Inc. Tel. +63 2 234-1270 info@wika.ph / www.wika.ph

Singapore WIKA Instrumentation Pte. Ltd. Tel. +65 6844 5506 info@wika.sg / www.wika.sg

WIKA Instrumentation Taiwan Ltd.

Tel. +886 3 420 6052 info@wika.tw / www.wika.tw

WIKA Instrumentation Corporation (Thailand) Co., Ltd.
Tel. +66 2 326 6876

WIKA Instrumentation FE LLC Tel. +998 71 205 84 30 info@wika.uz / www.wika.uz

Africa/Middle East

Botswana WIKA Instruments Botswana (Pty.) Ltd. Tel. +267 3110013 info@wika.co.bw / wika.co.bw

Egypt WIKA Near East Ltd. Tel. +20 2 240 13130 info@wika.com.eg/www.wika.com.eg

Namibia WIKA Instruments Namibia Pty Ltd. Tel. +26 4 61238811 info@wika.com.na/www.wika.com.na

Nigeria
WIKA WEST AFRICA LIMITED Tel. +234 17130019 info@wika.com.ng / www.wika.ng

Saudi Arabia WIKA Saudi Arabia Llc Tel. +966 53 555 0874 info@wika.sa/www.wika.sa

South Africa WIKA Instruments Pty. Ltd. Tel. +27 11 62100-00

United Arab Emirates

Australia

Australia WIKA Australia Pty. Ltd. Tel. +61 2 88455222 sales@wika.com.au / www.wika.com.au

New Zealand WIKA Instruments Limited Tel. +64 9 8479020

WIKA Alexander Wiegand SE & Co. KG

Alexander-Wiegand-Straße 30 | 63911 Klingenberg | Germany Tel. +49 9372 132-0 | info@wika.de | www.wika.de

12999106 01/2024 EN



You can find further information here!

